









FOR ANY TYPE AND SIZE OF CYLINDER FLEX-HORE®



BRUSH RESEARCH MANUFACTURING CO., INC.

The Flex-Hone® Tool produces a controlled surface condition unobtainable by any other method. The process involves finish, geometry and metallurgical structure. A high percentage plateaued surface is produced free of cut, torn and folded metal.

Specifically, the process is a low-temperature, lowpressure abrading system that exposes the undisturbed base metal structure to produce a long wearing surface; one that is metallurgically free of fragmented, amorphous or smeared metal from previous machining operations. A nondirectional or crosshatched pattern is created on the surface that contains valuable valleys between the plateaus for oil retention.

The Flex-Hone® Tool is a resilient, flexible honing tool with a soft cutting action. It's unique construction allows the abrasive globules or "stones" to float, assuring the tool will be selfcentering, self-aligning to the bore and self compensating for wear.

Whether your need is cross hole deburring, surface finishing or edge blending there is a Flex-Hone® Tool designed for you. In Automotive, Hydraulic, Pneumatic or

Industrial applications, the Flex-Hone® Tool will provide a superior surface finish bringing increased product performance, longer product life and less product reject.

Flex-Hone® Applications

Air Compressors

Hydraulic Ram Cylinders

Hydraulic Valve Bodies & Valve Guide

Each abrasive globule is attached to high density nylon filment to enhance durability

Hydraulic Motor Bodies

--- Pneumatic Cylinders

--- Surface Finishing of Boiler Components

--- Compressed Air Tool Bodies

Brake Cylinders (Wheel)

- Clutch and Brake Master Cylinders

--- Finishing of Stainless Steel Tubing

Brake Rotors

--- Engine Cylinders and Block Liners

Barrels and Chambers for Firearms

Musical Instruments

--- And Many More



Grit Type

LA

Color Marked on Tip of Hone

Abrasive Type

8 different abrasive types and 11 different grit are available to cater to each users

specific application

Color Marked on Stem of Hone

Flex-Hones come in sizes ranging from from 4mm to 36 inches and every size

Special over-all lengths can

be custom made

in between

Tool removes peaks

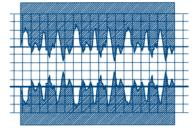
imperfections in cylinder walls, creating a desirable plateaued finish.

The Flex-Hone®

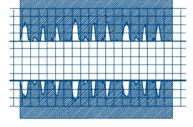
and other

The result is reduction in localized heat and friction and improved performance.

Before Flex-Hone



After Flex-Hone





SURFACE FINISHING

The Flex-Hone® Tool is available in a variety of abrasive types and grit selections to provide the optimum surface finish on any base material. The Flex-Hone® is commonly used to reduce Ra, Rk and Rpk values while maintaining Rvk and Vo volume for oil retention. Using the Flex-Hone® Tool for surface finishing allows the sizing tools to do their jobs quickly and accurately without fighting surface finish. The Flex-Hone® is also used in adhesive bonding applications where a rougher surface is desired for bonding integrity.

Abrasive/Grit Options

						Grit	Sizes				
Abrasive Types	20	40	60	80	120	180	240	320	400	600	800
SC = Silicon Carbide	χ	χ	χ	χ		STAN	DARD		Χ	χ	Χ
AO = Aluminum Oxide	χ	Χ	χ	χ	χ	Χ	Χ	χ	Χ	χ	χ
BC = Boron Carbide	χ	Χ	χ	χ	χ	Χ	Χ	χ	Χ	Χ	χ
WC = Tungsten Carbide											
(either 100% or 50/50)	χ	χ	χ	χ	χ	Χ	Χ	χ			
Z Grain - Alumina Zirconia											
No. 1525 (25% Zirconia/75% Alumina)			Χ	χ	Χ	Χ	Χ				
Z Grain - Alumina Zirconia											
No. 1549 (40% Zirconia/60% Alumina)					Χ	Χ	χ	χ			
Diamond			Diamor	nd is a	vailable	in mesh	170/2	00, 80	0 and 2	500	
Levigated Alumina				A	vailable	in extro	fine grit	only			

DEBURRING

Deburring of cross drilled holes is an expensive, time consuming operation. The Flex-Hone® Tool can be used to remove burrs from cross drilled holes leaving a clean, radiused intersection. Because of its unique construction, the Flex-Hone® can be used online in machine tool applications or offline as a secondary operation. The tool is self-centering and self-aligning to the bore so elaborate, rigid set-ups are not required. It is advisable to use the tool in the main bore into which the cross holes break. Best results are obtained by rotating and stroking the tool a few strokes in a clockwise direction, removing the tool from the part, reversing the spindle and then rotating and stroking the tool in a counter clockwise direction for a few more strokes. This forward and reverse rotation creates a more symmetrical deburring pattern.

PLATEAU FINISHING

Brush Research pioneered the concept of a plateau finish and is a strong proponent of the benefits of a cross hatch, plateaued finish. The concept involves removing the peaks produced by prior machining operations and creating a substantially flat or plateau finish. A plateau finish created by the elimination of peaks allows rings and seals to seat without damaging their edges. The cross hatch pattern will aid in lubrication control and retention, reduce seepage in hydraulic and pneumatic applications and promote longer seal life.

NEED HELP SELECTING THE RIGHT FLEX-HONE®?

We have technical assistance available during our regular business hours. Please call (323)261-2193 or email technical@brushresearch.com to get assistance with any of your applications. Also, see our How to Order a Flex-Hone® section on the www.brushresearch.com website.

Instructions For Use

Honing

Deburring

Finishing


The Flex-Hone tool should be securely held in a collet, chuck, or similar holding device. It is best to use the shortest shank possible for your application. The Flex-Hone tool should be well coated with lubricant and rotating prior to entry and should continue rotating until fully removed from the part. The tool can be run from 60 to 1200 RPM, depending on tool diameter. The smaller the diameter, the higher the spindle speeds. Start with a spindle speed between 500-800RPM. You may need to experiment to find the optimum speed for your application. Never exceed 1200 RPM.

The Flex-Hone tool must always be used with a good quality cutting oil or honing fluid to keep heat to a minimum, prevent the tool from loading and to suspend the material being removed. The Flex-Hone tool should have a continuous stroke rate between 120 to 180 inches per minute. Final stroking may be accelerated to develop a 45° crosshatch finish.

Use the minimum honing time needed to achieve the required finish. Average honing time is 10-25 seconds, (5-15 strokes). Clean the cylinder using hot, soapy water and brush the cylinder wall with a cleaning brush. Dry the cylinder and continue to clean with a lint free cloth coated with a light oil or mineral spirits. Continue to clean until the lint free cloth remains clean.







BC Flex-Hone®

Standard Duty 8" OAL



Order by Bore Size

Catalog Number	Catalog Number	Catalog Number
BC 4mm (.157")	BC 12mm (.472")	BC 1 ½" (38 mm)
BC 4.5mm (.177")	BC ½" (12.7 mm)	BC 15/8" (41 mm)
BC 3/16" (4.75mm)	BC 14mm (.552")	BC 1 ³ / ₄ " (45 mm)
BC 5mm (.197")	BC 5/8" (16 mm)	BC 1 %" (48 mm)
BC 5.5mm (.217")	BC 18mm (.709")	BC 2" (51 mm)
BC 6mm (.234")	BC ³ / ₄ " (19 mm)	BC 21/8" (54 mm)
BC 6.4mm (.250")	BC 20mm (.787")	BC 2 1/4" (57 mm)
BC 7mm (.276")	BC 7/8"(22 mm)	BC 2 3/8" (60 mm)
BC 8mm (.315")	BC 15/16"(23.8 mm)	BC 2 ½" (64 mm)
BC 9mm (.354")	BC 1" (25.4 mm)	BC 2 5/8" (67 mm)
BC 9.5mm (.375")	BC 1 1/8" (29 mm)	BC 2 ³ / ₄ " (70 mm)
BC 10mm (.394")	BC 1 1/4" (31.8 mm)	BC 2 1/8" (73 mm)
BC 11mm (.433")	BC 1 3/8" (35 mm)	BC 3" (76 mm)

GBD Flex-Hone®

Heavy Duty 3 - 4 ½" dia. are 13 ½" OAL Bal. 17 ½" OAL



Order by Bore Size

Catalog Number	Catalog Number	
GBD 3" (76mm)	GBD 5" (127 mm)	
GBD 3 1/4" (83mm)	GBD 5 ½" (140 mm)	
GBD 3 ½" (89mm)	GBD 6" (152mm)	
GBD 3 ³ / ₄ " (95mm)	GBD 6 ½" (165mm)	
GBD 4" (101mm)	GBD 7" (178 mm)	
GBD 4 ¹ / ₄ " (108mm)	GBD 7 ½" (190mm)	
GBD 4 ½" (114 mm)	GBD 8" (203mm)	

Available in standard sizes up to 36"



Standard Du 5" OAL



Order by Bore Size

Catalog Number	Catalog Number
DBC 1 ½" (38 mm)	DBC 2 ½" (64 mm)
DBC 1 ³ / ₄ " (45 mm)	DBC 2 ³ / ₄ " (70 mm)
DBC 2 1/8" (54 mm)	DBC 3 1/8" (79 mm)

GB Flex-Hone®

Standard Duty 13 ½" OAL



Order by Bore Size

,	
Catalog Number	Catalog Number
GB 3 1/4" (83 mm)	GB 4 1/8 " (105 mm)
GB 3 ½" (89 mm)	GB 4 5/8 " (118 mm)
GB 3 ³ / ₄ " (95 mm)	

Flex-Hone® for Rotors



Catalog Number	Grit
RMFH240Z25	Fine
RMFH120Z25	Medium
RMFH60Z25	Coarse

Flex-Hone® for Rotors utilizes the Flex-Hone® technology to produce the ideal surface finish on automotive and motorcycle disc brake rotors, automotive fly wheels and clutch plates. More rotors per hone than abrasive pads.

Benefits:

Lowers harmonic vibrations, produces a non-directional pattern, and is ideal for new and re-turned rotors and flywheels.





